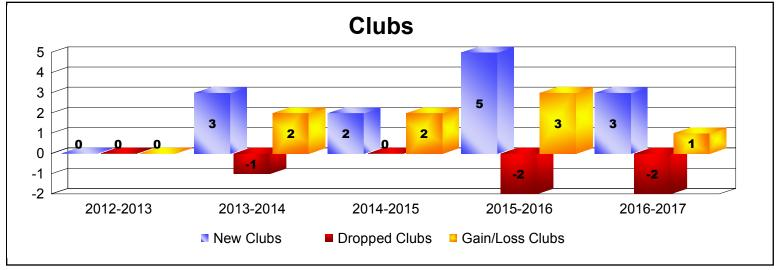
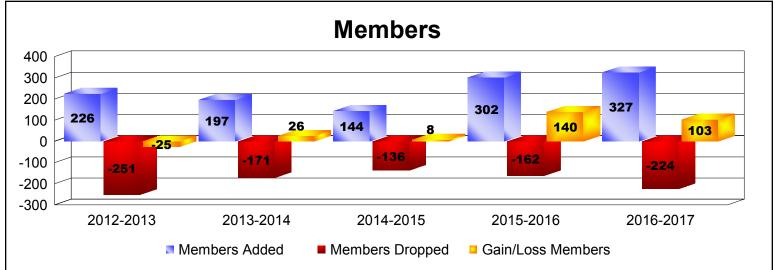
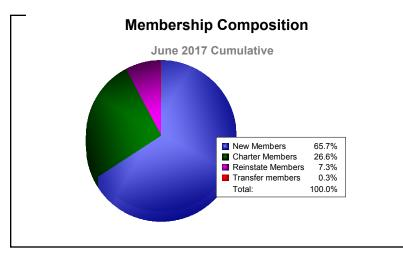
District B 1

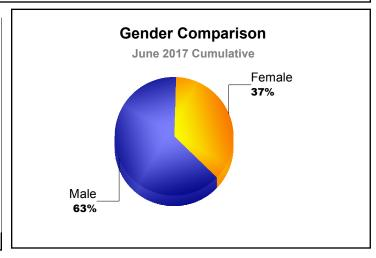
As of June 2017 Cumulative

Year	New Clubs	Dropped Clubs	Gain/ Loss Clubs	New Members	Charter Members	Reinstate Members	Transfer Members	Total Member Added	Total Members Dropped	Gain/ Loss Members
2012-2013	0	0	0	114	4	108	0	226	-251	-25
2013-2014	3	-1	2	78	85	33	1	197	-171	26
2014-2015	2	0	2	89	44	5	6	144	-136	8
2015-2016	5	-2	3	182	113	4	3	302	-162	140
2016-2017	3	-2	1	215	87	24	1	327	-224	103
Average	3	-1	2	136	67	35	2	239	-189	50









MBR0065 Page 1 of 1 7/21/2017 12:53:04PM